

*Jordan XL w/brushed stainless convex front* & *decorative front screen* 



# **Jordan Series**

Minneapolis Contemporary Insert Rockford Contemporary Insert Specifications......2

# **Gas Inserts**

JORDAN • CHASKA JACKSON SERIES

# Jordan & Jordan XL Series **Gas Specifications**

Jordan w/beveled front & decorative front screen

Model	Fuel Opt	High	Low	Max. Efficiency
Jordan	NG	32,000	16,000	81.0%
	LP	32,000	14,000	82.0%
Minneapolis	NG	26,000	12,500	81.0%
	LP	26,000	14,500	82.0%
Rockford	NG	26,000	12,500	81.0%
	LP	26,000	14,500	82.0%

The Jordan Series Includes: Jordan, Minneapolis & Rockford The Jordan XL Series Includes: Jordan XL, Minneapolis XL & Rockford XL

#### Features:

- Canada P-4 approved
- AFUE rated
- · Electronic ignition pilot system standing pilot option as well
- LOG SET (Jordan & Jordan XL)
- GLASS MEDIA (Minneapolis & Minneapolis XL) black
- ROCK SET (Rockford & Rockford XL)
- Co-linear air duct accepts 3" combustion air / 3" exhaust •
- High quality lifetime warranty glass (29 5/8" X 21 1/2" ) Quick-latch removal
- Remote control thermostatic (flame, fan & light kit adjustment)
- Top accent lighting system XL models only .
- Fan kit - (1) 75 CFM blower
- Refractory brick lining (Jordan & Jordan XL)
- Black enamel panels (Minneapolis, Minneapolis XL, Rockford & Rockford XL)
- Engineer-designed burner system
- Minnesota energy code compliant to 50 pascals •

#### **Required for Installation**

- 1 piece shroud (standard or custom size)
- Rectangular, beveled & convex design fronts

#### Model Fuel Opt High Max. Efficiency Low Jordan XL NG 37,000 18,000 80.0% LP 37,000 20,000 81.0% 80.0% Minneapolis XL NG 25,000 13,000 ΙP 25,000 13,000 82.0% Rockford XL NG 32,000 16,000 80.0% LP 32,000 16,000 82.0%

Specification	IS	
	Jordan Series	Jordan XL Series
Height	19 3/4"	23 5/8"
Width	30"	34"
Back Width	24 5/16"	28 3/16"
Depth	15 1/2"	16 3/8"
Weight	150 lbs	165 lbs

#### **Existing Fireplace Requirements**

	Jordan Series	Jordan XL Series
	Exisiting fireplace opening must be at least	Exisiting fireplace opening must be at least
Height	20 5/8"	24 1/2"
Front Width	30 5/16"	34"
Width at min. depth	24 5/16"	28 3/16"
Depth	16"	16 3/8"

#### Existing chimney must be at least:

- Inside Diameter:
- · Factory built solid fuel chimney: 7" min.

```
Masonry chimney: 6" x 8" min.
```

Vent System Approval & Requirements These models are approved for use with the following Vent Systems only:

- Kozy Heat<sup>™</sup> #816 venting components
- Simpson Dura-Vent™ 46DVA-VCH
- Selkirk Metalbestos™ 4DT-VC •
- Ameri-Vent™ 4DVC •
- Metal Fab™ 4DVT •
- ICC™ TM-IVT TM-SVT
- Security<sup>™</sup> 3PDVCV •
- RLH™ HS-C33U99 HS-C33F1313 HS-CD3333-1313

Vertical Termination ONLY Maximum vent run: 35' Minimum vent run: 10


## Jordan 26 3/16" Series 19 3/4 18 30











· Sealed combustion chamber

'Vented Gas Fireplace Heaters'

- Removable control board with safety pilot Automatic pressure relief glass system
- Bedroom & mobile home approved

#### Clearances Jordan Series

Safety

• Each unit factory tested! Tested by OMNI - test laboratories

• From insert to combustible floor in front ..... Refer to manual

3"

Complies with ANSI-Z21.88a -2009 • CSA 2.33-2009 P.4.1-09

- From insert to side wall.....
- \*Mantel must be a minimum of 12" from top of fireplace face. The maximum depth at this height is 9". See additional mantel clearance configurations in the installation manual.

#### Jordan Series XL

- From insert to combustible floor in front ..... Refer to manual
- From insert to side wall..... .3"
- Mantel 9" deep from top of insert\* ...... 16" \*Mantel must be a minimum of 16" from top of fireplace face. The maximum depth at this height is 9". See additional mantel clearance configurations in the installation manual.

Height:

35' max.

• 10' min.




# Old fireplaces are inefficient, often have draft issues, and can pose a potential safety threat to your home – not to mention an eye sore. The *Jordan* series gas inserts combine efficiency, safety, and IPI technology that is environmentally friendly. The *Jordan*, *Minneapolis*, and *Rockford* inserts offer a louverless firebox, enormous viewing area, and realistic flame. With three models to choose from you can give your existing wood burning fireplace a modern look, or a traditional style.

# Jordan Series Options & Accessories

Optional Features	JRD	JRDXL	MPLS	MPLSXL	RFD	RFDXL
Decorative doors - Prairie and Arched Prairie	Х	Х	Х	Х	Х	Х
Decorative front screen	Х	X	Х	Х	Х	Х
Shroud trim	Х	Х	Х	Х	Х	Х
Refractory overlay - black enamel panels	Х	X				
Glass media - cobalt blue, H2O, white frost & black			Х	Х		
Floor protector - required if removing existing floor (see manual)	Х	X	Х	Х	Х	X

Features/Options & Specifications are subject to change





## **Three Piece Shrouds/Door Shrouds**



Rectangular front w/Prairie doors



Rectangular front w/Arched Prairie doors



Beveled front



Convex front (brushed stainless)



Convex front (titanium)



Rectangular front (rust)



Convex front

Refractory



Brick refractory (standard in Jordan & Jordan XL) Black enamel panels

# **Glass Media**

The above images are shown w/an OPTIONAL decorative front screen



Retangular front (titanium)

**Cobalt Blue** 





(Glass Media Minneapolis only)

# White Frost

4 QUALITY FIREPLACES FOR LIFE

Chaska Series Gas Inserts...

> ...transform your existing fireplace into a beautiful and efficient heat source.

Chaska XL w/clean face overlay Chaska Series Gas Insert Specifications

Model	Fuel Opt	High	Low	Max. Efficiency
Chaska	NG	27,500	19,000	80.0%
	LP	28,000	20,400	81.0%
Chaska XL	NG	36,500	22,000	80.0%
	LP	36,000	22,000	81.0%

#### **Features:**

- Canada P-4 approved
- AFUE rated
- High quality lifetime warranty glass: 14 1/4" x 29" (Chaska)
- High quality lifetime warranty glass: 18" x 32" (Chaska XL)
- Refractory brick lining
- Quick-latch glass / pressure relief system
- Co-linear air duct 3" combustion air / 3" exhaust
- Innovative vent connection system
- Engineer-designed burner system
- Fan kit with variable speed control (2 75 CFM)
- Chaska IPI & Chaska XL IPI only (electric ignition) remote modulating valve system w/flame, fan adjustment & fan kit
- Upper grill/hood and lower grill (black) included
- Minnesota Energy Code compliant to 50 pascals

#### Safety

- Each unit factory tested!
- Tested by OMNI-Test Laboratories complies with
- ANSI-Z21.88a-2007•CSA 2.33a-2007 'Vented Gas Fireplace Heaters' U.S. & Canadian installation approved
- Sealed combustion chamber with standing pilot ignition
- Removable millivolt board with 30-second safety pilot
- Automatic pressure relief glass system
- Bedroom & mobile home approved

#### Minimum Dimensions Chaska

- Existing Fireplace Opening: Height: 19 1/2"
- Width: 31"
- Depth: 15 1/4"

#### Chaska XL Existing Fireplace Opening:

- Height: 23 1/2"
- Width: 33 1/2"
- Depth: 16 1/2"

#### Venting System Approval & Requirements

**Existing Chimney:** 

**Existing Chimney:** 

•

chimney: 7" I.D.

 Class 'A' metal chimney or masonry chimney: 7" I.D.

Minimum chimney height: 12'

· Class 'A' metal chimney or masonry

Minimum chimney height: 12'

Maximum chimney height: 35'

Maximum chimney height: 30'

This fireplace is approved for use with the following co-linear flexible vent systems:

- Simpson Dura-Vent™ DV-GS 3" x 3"
- Selkirk Metalbestos™ Direct Chimney System 3" x 3"
- American Metal Products™ Ameri-Vent System 3" x 3"
- Kozy Heat<sup>™</sup> #816 co-linear vent flexible termination kit
- Kuzy fieat \*\*\* #010 co-inieat vent fiexible termination kit

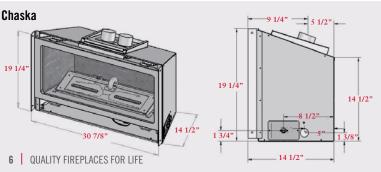
Refer to the installation manual for complete installation & venting requirements.

## Specifications

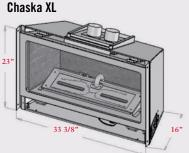
Chaska w/Rectangular Prairie pattern full door shroud

	Chaska	Chaska XL
Height	19 1/4"	23"
Width	30 7/8"	33 3/8"
Back Width	23 1/8"	24 3/8"
Depth	14 1/2"	16"
Weight	140 lbs	158 lbs

Clearances	
Chaska	
From insert bottom to combustible floor in front	3 1/2"
From insert to sidewall	10"
Insert top to 3/4" trim	8"
Mantel 10" deep from top of insert	13"
Chaska XL	
From insert bottom to combustible floor in front	6"
From insert bottom underneath to combustible floor	0"
From insert to sidewall	12"
Insert top to 3/4" trim	12"
Mantel 9" deep from top of insert	16"
Refer to the mantel projection of in the installation manual	hart










# The Chaska & Chaska XL Series...

Tired of coming home to the inconvenience of a wood burning fireplace? Let a Kozy Heat *Chaska* gas insert solve your problems. The *Chaska* gas insert is completely airtight and is the perfect solution to your inefficient wood fireplace. The *Chaska* gas insert offers a large viewing area, realistic logs and flame, and is available in two sizes to fit almost any size of existing opening. With a variety of design and door options, the *Chaska* gas insert will make your fireplace the focal point of your home.

Chaska w/Arched Prairie pattern full door shroud

# Chaska Series Options & Accessories



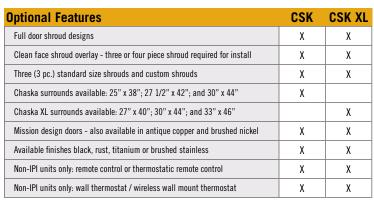
### **Three Piece Shrouds/Door Shrouds**



Standard three piece shroud



Colonial shroud



Features/Options & Specifications are subject to change

### Refractory





Colonial shroud w/three piece magnetic appliques



Drake pattern full door shroud



Arched Drake pattern full door shroud



Arched Prairie pattern full door shroud



Rectangular Prairie pattern full door shroud



Clean face overlay Three or four piece shroud required for installation



Mission design doors



Mission design doors antique copper



Wireless wall switch



Remote

control



Mission design doors brushed nickel

IPI full function remote

Controls



Wall mount thermostat





....save money and add value to your home with an efficient Kozy Heat gas insert.

E. HERREFERS

111/100

Jackson w/black screen doors and black grills

**Jackson Series** 

Gas Inserts...

Enten.

BU

# **Jackson Series Gas Insert Specifications**

Jackson w/Prairie screen doors and black grills

Model	Fuel Opt.	High	Low	Max. Efficiency
Jackson	NG	36,500	27,500	80.0%
	LP	30,000	23,500	81.0%
Jackson XL	NG	36,000	21,400	80.0%
	LP	34,000	23,400	81.0%

### **Features:**

- AFUE rated
- High quality lifetime warranty glass

Jackson 12" x 27"

Jackson XL 17" x 30"

- Jackson IPI & Jackson XL IPI only (electric ignition) remote modulating valve system w/flame, fan adjustment & fan kit
- Quick-latch glass with standard arched valance
- Seasonal heat-dump baffle
- Co-linear air duct 4" combustion air / 3" exhaust
- Automatic fan (2 75 CFM) with variable speed control
- Refractory firebrick panels (back & sides)
- · High-low regulator
- · Patented burner & log design
- Minnesota energy code compliant to 50 pascals

Specifications				
	Jackson	Jackson XL		
Height	19"	23 1/2"		
Width	31 1/2"	33 1/2"		
Depth	16 1/2"	16 1/2"		
Width at min. depth at location	21"	23 1/2"		
Weight	125 lbs.	135 lbs.		

#### Safety

- Each unit factory tested!
- Tested and complies with ANSI Z21.88b-2008 • CSA 2.33b-2008 'Vented Gas Fireplace Heater'
- Sealed combustion chamber
- Removable millivolt board with 30-second delay
- · Safety pilot with piezo standing pilot ignition
- · Requires no electricity to operate excluding fan
- Automatic pressure relief glass system

### **Termination Options**

- Co-axial vent system 40' of 4" x 6" flex pipe with termination cap (Jackson only)
- Extension kit (optional)
- Minimum chimney height 12'
- Maximum chimney height 40'
- · Co-linear vent system 25' of 4" and 3" flex pipe with termination cap
- Extension kit (optional)
- Minimum chimney height 12' Jackson
  - 11' Jackson XL
- Maximum chimney height 30' Jackson
  - 40' Jackson XL

IMPORTANT: Refer to the installation manual for the model you are installing for complete installation and venting requirements.

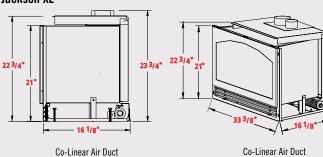
## Jackson











10 QUALITY FIREPLACES FOR LIFE



# The Jackson & Jackson XL Series...

Transform that cold, drafty fireplace with a clean efficient Jackson gas insert from Kozy Heat. Direct vent gas fireplace inserts are selfcontained units designed to be installed within an existing fireplace opening. The Jackson can provide more heat than natural gas log sets as a result of controlled combustion and ventilation. With just the flick of a switch you have a warm, safe, fire without the smoke and ashes of wood. So discover the warmth, beauty and convenience of a Kozy Heat gas fireplace insert.

Jackson XL w/Titainum clean face shroud overlay



204 Industrial Park Drive, Lakefield, MN 56150 11-11 Phone 1-800-253-4904 www.kozyheat.com



MADE IN ΉF U.S

